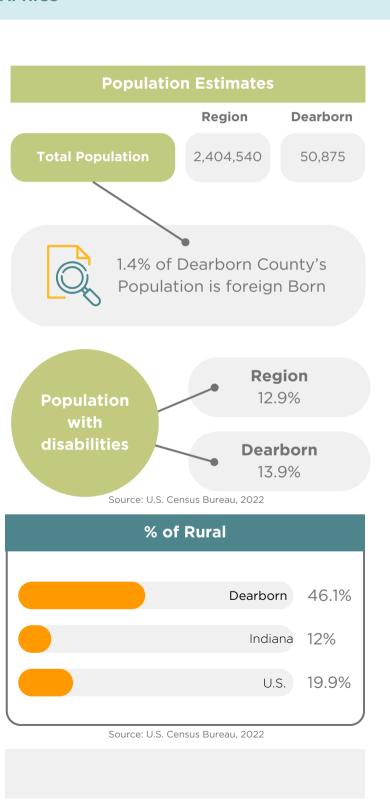
THE HEALTH 🕸 COLLABORATIVE



DEMOGRAPHICS

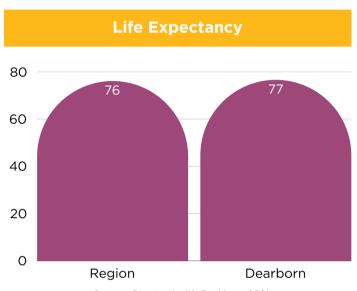
Age (Years)	Region (%)	Dearborn (%)
0-17	23.2	22.1
18-24	9.3	8.0
25-64	51.4	51.6
65+	16.1	18.2
Race	Region (%)	Dearborn (%)
White, non- Hispanic	78.9	95.5
Black/African American, non-Hispanic	11.2	0.5
Asian, non- Hispanic	2.7	0.5
Hispanic/Latino	3.5	1.5
Native Hawaiian and Other Pacific Islander, non- Hispanic	0.0	0.1



THE HEALTH 🕸 COLLABORATIVE

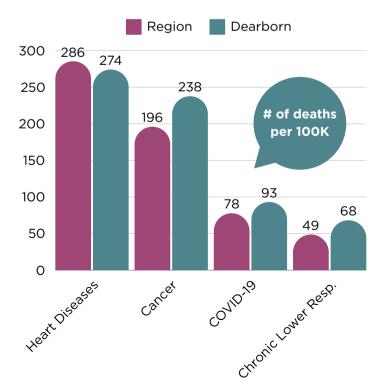


HEALTHY BEHAVIORS AND OUTCOMES



Source: County Health Rankings, 2021

Leading Causes of Death





- 1. Other Sepsis
- 2. Acute myocardial infarction
- 3. Atrial fibrillation and flutter
- 4. Cerebral infarction
- 5. Acute kidney failure

3 out of the Top 5 are **Heart Related**

Source: Analysis of OHA Data Tables (August 2024) by the Health Collaborative

INFANT HEALTH Dearborn Region **Data Not Available** Source: County Health Rankings, 2021 **Timely Prenatal Care: Preterm Birth: Dearborn County Dearborn County**

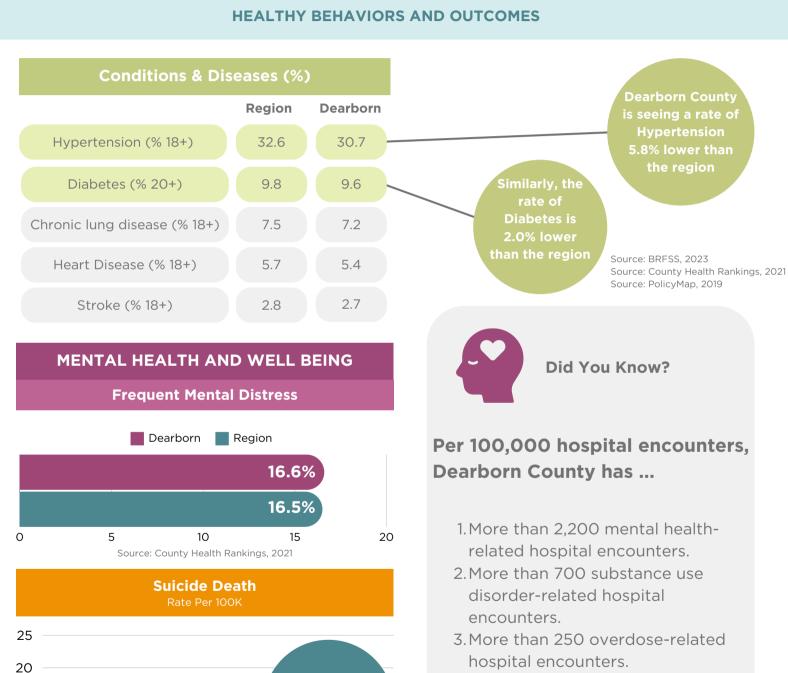
Data Not Available

Source: CDC, Wide-ranging Online Data for Epidemiologic Research (WONDER), 2023

Data Not Available

THE HEALTH 🕸 COLLABORATIVE





Dearborn

hospital encounters.

4. More than 190 depression-related

Source: Analysis of OHA Data Tables (August 2024) by the Health Collaborative

Source: County Health Rankings, 2021

15

10

5

0

Region

THE HEALTH 🕸 COLLABORATIVE



SOCIAL DETERMINANTS OF HEALTH

Healthcare Access

Primary
Care Doctors Per
100,000 Residents

Mental Health Providers Per 100,000 Residents

Dentists Per 100,000 Residents Region Dearborn

77 45.3

301 179.9

57 23.5

Dearborn County
has 41.2 percent
fewer primary
care physicians
per 100,000
residents than the
region.

PERCENT UNINSURED:

Region: 6.9% Dearborn County: 7.3%

Dearborn
County has
58.8 percent
fewer dentists
per 100,000
residents than
the region.

Source: County Health Rankings, 2021

Cancer Screening Rates

Region (%) Dearborn (%)

Mammography (age 50-74)

44.5 46.0

Colorectal cancer (age 50-75)

71.3 70.9

Cervical cancer (age 21-65)

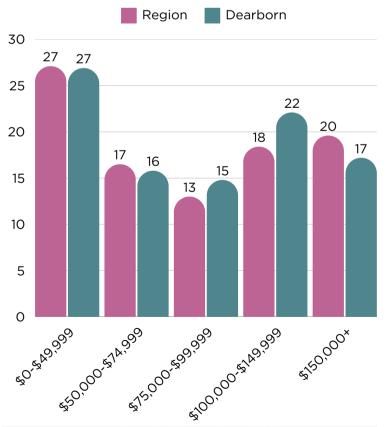
81.2 82.4

Source: BRFSS, 2023 Source: County Health Rankings, 2021

The High School Graduation Rate for the region is **88.6%.**

The High School Graduation Rate for Dearborn County is **94.6%**.

Household Income



Source: U.S. Census Bureau, 2022

THE HEALTH 🕸 COLLABORATIVE

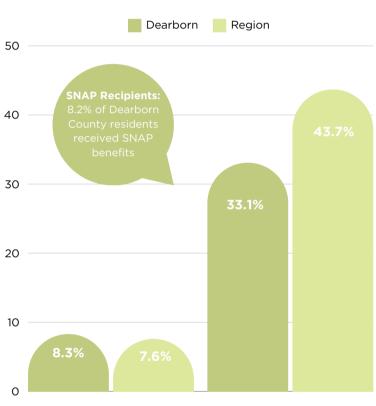


SOCIAL DETERMINANTS OF HEALTH

Unemployment Rate (%)



Food Access and Insecurity



Limited Access to Healthy Foods Children Food Insecure

Source: County Health Rankings, 2021

SYSTEMS OF POWER, PRIVILEGE AND OPPRESSION

	Region	Dearborn
Income Inequality	4.3	4.0
Social Vulnerability Index	0.3	0.0

Source: County Health Rankings, 2021 Source: CDC Social Vulnerability Index